





Agenda

- Session Objectives
- Overview of CDI
 - o What is CDI?
 - o How do Primo and CDI Work Together?
- Troubleshooting Primo/CDI Problems
 - Best practices
 - Linking issues
 - Availability issues
 - Search and Ranking
 - o About The CDI Support Team

Optional CDI Features

- o Quicklinks
- o Unpaywall
- o Exclude CDI Ebooks
- Show both types of links in View It
- Conclusion

Objectives Of This Session

• Help you to understand better how Primo works with CDI.

• Share knowledge on how to troubleshoot CDI issues in Primo.

• Share information on optional features in CDI that can improve Primo search.







Overview of CDI, Alma, and Discovery

Discovery

- Central Discovery Index
- Includes over 5 billion citations
- Accessible in both of Ex Libris' discovery systems
- Most resources are free to search
- Some A&I databases require a subscription to search

Delivery

- Linking to content via Alma
- Full-text content in its own database/repository
- Direct linking or use of link resolver
- May require authentication or authorization to access

How Does CDI Work with Primo?

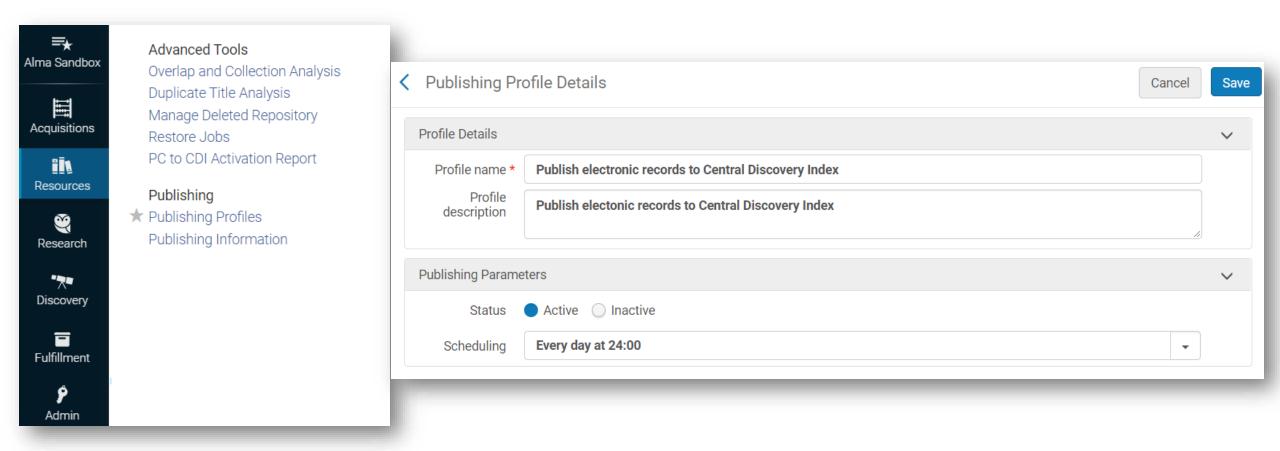
• Every site has a unique CDI Registration Key and a publishing job to publish holdings to CDI.

• In CDI, the holdings are processed ~ every 30-40 hours.

• CDI works with Primo automatically, behind the scenes. But there is a lot you can still do!



Publish Electronic Records to Central Discovery Index

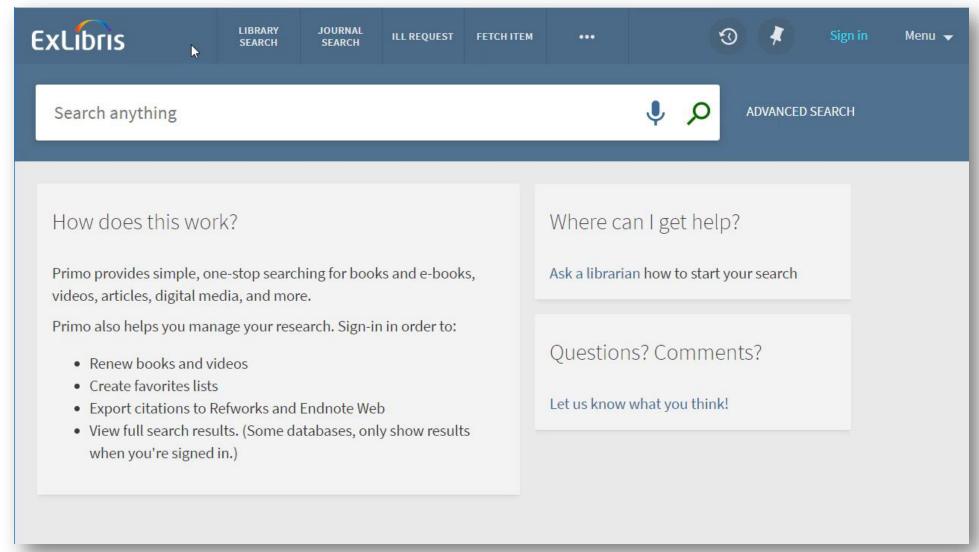


Resources > Publishing > Publishing Profiles > Publish Electronic Records to CDI



Content loaded into CDI

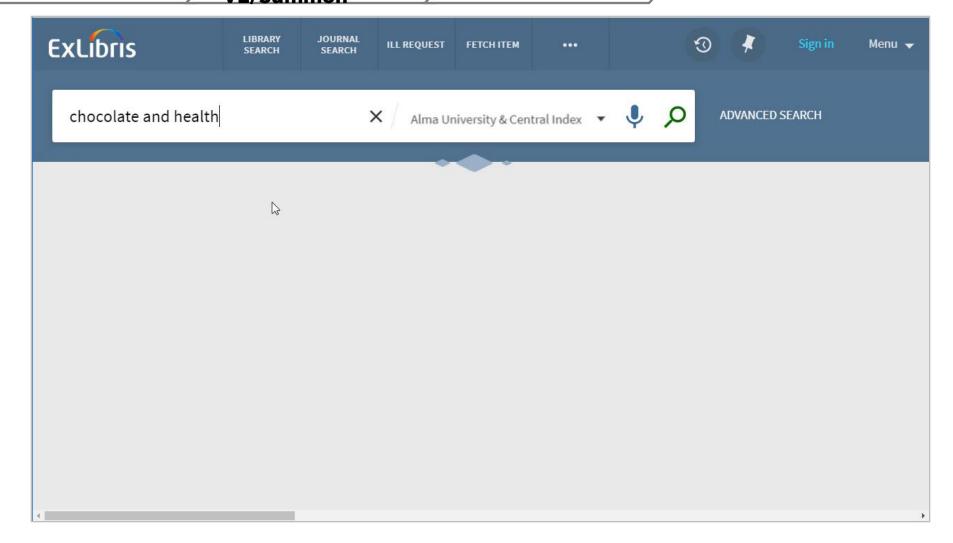
Patrons search index via Primo VE/Summon





Content loaded into CDI index via Primo VE/Summon

Receive results



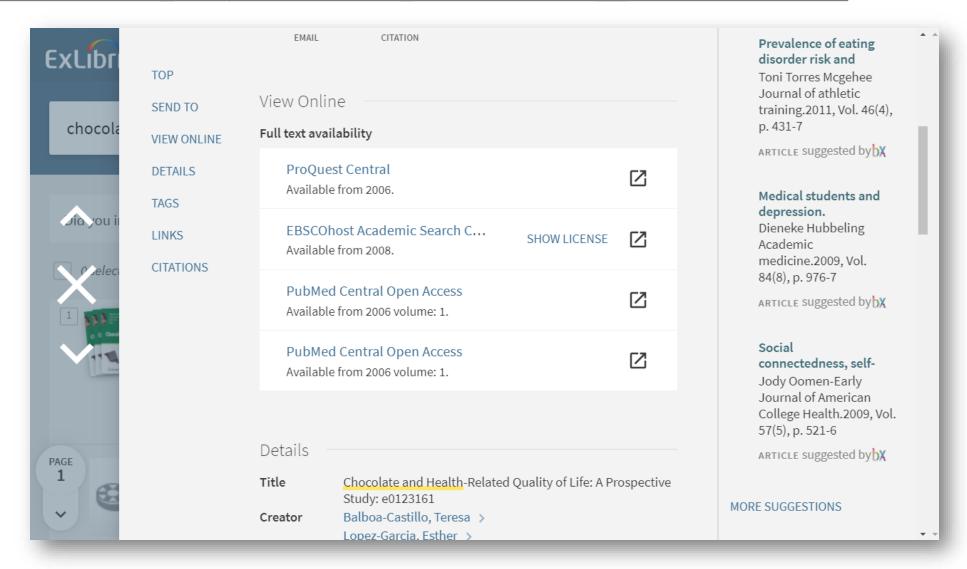


Content loaded into CDI index via Primo

Patrons search index via Primo VE/Summon

Receive results

Access full text via links





Demo: CDI Tab Settings in the Electronic Collection Editor

• Let's take a look at the CDI Tab in the Electronic Collection Editor for ProQuest Central collection in Alma, and the configuration options there.

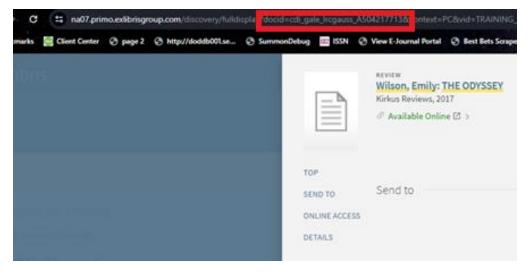






Best Practices for Reporting Issues

- Does the record come from CDI or from Alma?
 - Hint: check for cdi_ in the docid parameter of the URL



• If it is a CDI record, you can report the issue to CDI Support or Primo Support





What Information Do We Need to Troubleshoot?

THE OPENURL

Primo Permalink or Citation Front end logins (proxy, Primo)



Troubleshooting Linking Issues

- Which Link Type Is Being Used?
 - Link Resolver or Link in Record

- If Link Resolver, you can view the CTO Debug page for more information
 - Case will often go to Alma Data Services
- If Link in Record:
 - Broken links should go to CDI Support Team
 - Auth issue? Check Central Index and Proxy Setup



Demo: Types of Links

 Let's take a look at a couple of links to see the troubleshooting flow for different link types:

 https://na07.primo.exlibrisgroup.com/pe rmalink/TRAINING_2_INST/1cke9l8/cdi_g ale_Ircgauss_A504217713





Troubleshooting Availability

- Unexpected full text available status, or unexpected full text not available status
- Brief record status comes from CDI availability status based on holdings file
- CDI Activation Analysis Tool can be used to determine the source of availability in the brief record
- If full text availability is expected but not shown, check portfolio settings in Alma







Demo: CDI Activation Analysis Tool

• Let's take a look at the CDI Activation Analysis Tool:

https://cdi-rightsanalysis.hosted.exlibrisgroup.com/client/create



Troubleshooting Search and Ranking Issues

- CDI Ranking and Linguistic Features are not configurable, unlike local records in Primo
 - You can boost local records over CDI records in blended scope
- Ranking and search operations are fully documented
- CDI's Dedup system: 'Match and Merge'



Demo: DBID Searching

 Let's run a "DBID" Search in Primo VE and see how CDI results for the collection are returned:

• Database: Gale Literature Resource Center (DBID ILR)

 https://na07.primo.exlibrisgroup.com/discovery/search?query=dbid,contains,l LR&tab=Everything&search_scope=MyInst_and_Cl&vid=TRAINING_2_INST:TR AINING_2_INST&offset=0



The CDI Support Team

 CDI Tier 1 Support - addresses one-off linking and metadata issues by making individual record corrections

• CDI Tier 2 Support - addresses broad linking and metadata issues that may require contacting the vendor

 Content Operations Team - responsible for ingesting and mapping vendor records to CDI records, this team can apply programmatic fixes for broad metadata issues.

• Provider Relations Team - this team contacts vendors to address widespread issues with CDI records, and works with vendors to bring in new content.



CDI Support Example - An Incorrect DOI

• If the DOI is incorrect on a single record, **CDI Tier 1 Support** can fix it. The updated DOI takes precedence even if new record is received from the vendor.

- If the DOI is incorrect on many records, **CDI Tier 2 Support** will analyze the case and contact the vendor to address the issue. This team also contacts vendors about missing content.
- The Content Operations team can address a metadata issue affecting many records programmatically, if there is a pattern that can be applied, such as replace the DOI prefix with a different prefix on all Sage Journals records.



What Does CDI Support Need From You?

• The most important piece of information is the permalink to the item in Primo.

• If the problem is a broken link and you have a working link to the item, please share it!

• If the problem is that 'No Availability' shows for an item where availability is expected, please share which collection(s) are expected to have availability.

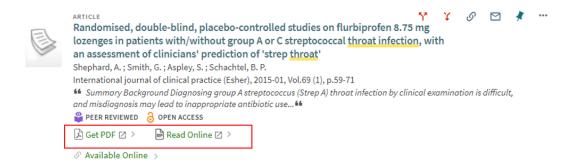


Optional CDI Features

Making the Most of CDI in Primo VE



Quicklinks



- A Quicklink is a type of link that comes directly from a CDI record.
- A Quicklink brings you directly to the PDF or HTML document.
- Quicklinks automatically included as of May 2024.





Unpaywall: Open Access Links



- Unpaywall is a CDI record source with Link in Record links.
 - Screenshot of Unpaywall PDF link goes here
- The original Unpaywall integration with Primo VE was via API.
- Activation of the CDI collection is recommended.





Exclude Ebooks from CDI

- CDI Ebooks can cause duplicates with Alma records for eBooks, as these records cannot dedup.
- A popular configuration is to <u>exclude CDI</u> <u>eBooks</u>.







Demo: Exclude CDI Ebooks

 Let's review the configuration in Alma for excluding CDI Ebook records

- Alma Configuration > Discovery > Search Profiles
 - > CentralIndex



Show Both Types of Links in View It

• This configuration allows you to show both Link Resolver and Link in Record links in the View It.

Display All Links in Full Display for CDI

General Attributes	
Time-out URL	https:
Timeout (in minutes) for signed in users *	30
Side bar (Tweak my results) position	On the
Select as Default View	✓
Enable Collection Discovery Features	✓
Newspapers Search Filter By Availability	✓
Related records display	✓
Enable Edit My Library Card	✓
Enable recent scopes search	
Display Unpaywall Links	~
Display all links in View Online section	☑
Enable Barcode Search	
Display CDI document attributes	~



Conclusions



Conclusion

- You now know how CDI and Primo work together to provide your discovery experience.
- You have also learned about troubleshooting techniques and optional features.
- Questions?







© 2024 Clarivate

Clarivate and its logo, as well as all other trademarks used herein are trademarks of their respective owners and used under license.

Aqila.Hussain@Clarivate.com Jack.Boettcher@Clarivate.com



We want to hear from you!

Sign up to participate in our Voice of Customer survey program for a chance to win a prize here at ELUNA 2024!



Sign up now

